

HMK80AA KAPPA LBP Compressor High Efficiency R600a 220-240V 50Hz

General

Code number	CDO00029
Approvals	EN 60335-2-34 w. Annex AA
Compressors on pallet	100

Application

Application	LBP				
Frequency	Hz	50	60		
Evaporating temperature	°C	-35 to -5	_		
Voltage range	V	187 to 264	_		
Max. condensing temperature continuous (short)	°C	60 (70)	_		
Max. winding temperature continuous (short)	°C	130 (130)	_		

Cooling requirements

Frequency	Hz	50					
Application		LBP	MBP	HBP	LBP	MBP	HBP
32°C		S	_	_	_	_	-
38°C		S	_	_	_	_	-
43°C		S	_	_	_	_	-

Remarks on application:

Date code (YYWW) White background	Yellow background
1605/HMK80AA	SECOP
B S	MADE IN AUSTRIA 20-240 V ~ 50 Hz SUCTION > 052, 1234507 0
Variant code Manufacturer/version code serial number check digit Suction connector indication	

S = Static cooling normally sufficient

O = Oil cooling

 F_1 = Fan cooling 1.5 m/s (compressor compartment temperature equal to ambient temperature)

F₂ = Fan cooling 3.0 m/s necessary SG = Suction gas cooling normally sufficent

= not applicable in this area

Motor

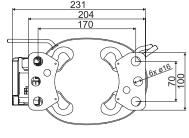
Motor type		RSIR				
LRA (rated after 4 sec. UL984), HST LST	Α	_	3.5			
Cut in Current, HST LST	Α	_	12.8			
Resistance, main start winding (25°C)	Ω	29.5	18.6			

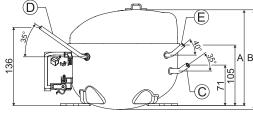
Design

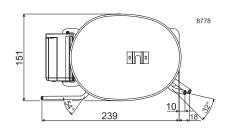
Displacement	cm ³	8.10
Oil quantity (type)	cm ³	165 (mineral)
Maximum refrigerant charge	g	150
Free gas volume in compressor	cm ³	1520
Weight without electrical equipment	kg	7.6

Dimensions

Dimensions			
Height	mm	Α	159.0
		В	165.5
Suction connector	location/I.D. mm angle	С	6.15 35°
	material comment		Copper Rubber plug
Process connector	location/O.D. mm angle	D	6.00 35°
	material comment		Copper Rubber plug
Discharge connector	location/I.D. mm angle	Е	5.15 40°
	material comment		Copper Rubber plug
Oil cooler connector	location/I.D. mm angle	F	_
	material comment		_
Connector tolerance	I.D. mm		±0.05
Remarks:			

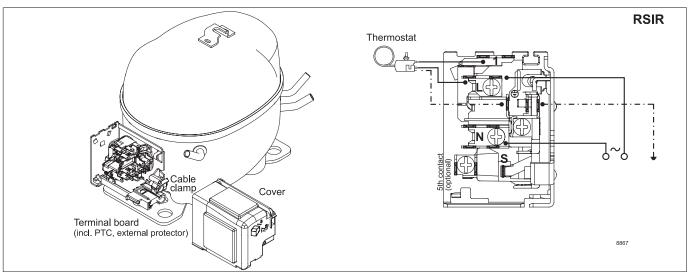


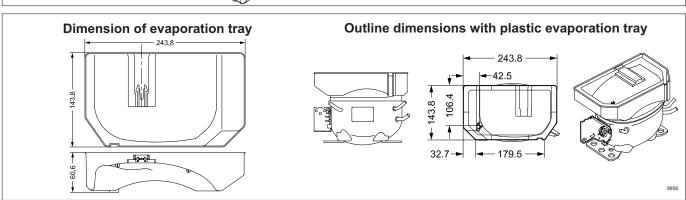




EN 12900 Househo	ld			220V,	50Hz, F	PTC cor	nsumpti	on incl.	, static	cooling							
Evap. temp. in °C	-45	-40	-35	-30	-25	-23.3	-20	-15	-10	-6.7	-5	0	5	7.2	10	15	20
Capacity in W			54.7	75.6	102	112	133	169	211	241	258						
Power cons. in W			62.1	74.1	86.5	90.7	99.1	112	125	134	139						
Current cons. in A			0.49	0.55	0.61	0.62	0.66	0.72	0.79	0.83	0.85						
COP in W/W			0.88	1.02	1.18	1.23	1.34	1.51	1.68	1.80	1.86						

ASHRAE LBP				220V,	50Hz, F	PTC cor	nsumpti	on incl.	, static	cooling							
Evap. temp. in °C	-45	-40	-35	-30	-25	-23.3	-20	-15	-10	-6.7	-5	0	5	7.2	10	15	20
Capacity in W			67.0	92.3	124	136	162	206	257	294	314						
Power cons. in W			62.1	74.1	86.3	90.5	98.7	111	125	133	138						
Current cons. in A			0.49	0.55	0.60	0.62	0.66	0.72	0.78	0.82	0.84						
COP in W/W			1.08	1.25	1.44	1.51	1.64	1.85	2.06	2.20	2.28						





Accessories for	HMK80AA	Code number
Terminal board	7455 / D455	
(incl. PTC and external	ZAF5 / DAF5	
Motor Protector	AE 18 FU x	F5
Cable clamp (screws n	ot included)	113410_
Cover		157595_
Evaporation tray (optio	nal)	113188_

Test conditions	EN 12900 Household	ASHRAE LBP
Condensing temperature	55°C	54.4°C
Ambient temperature	32°C	32°C
Suction gas temperature	32°C	32°C
Liquid temperature	no subcooling	32°C

All-in-one equipment, e.g. 4ZN	Code number
Cover / cable clamp + screws / earthing screw	16168000

Mounting accessories	Code number
on request, various options available	

Secop can accept no responsibility for possible errors in catalogues, brochures and other printed material. Secop reserves the right to alter its products without notice. This also applies to products already on order provided that such alterations can be made without subsequential changes being necessary in specifications already agreed. All trademarks in this material are property of the respective companies. Secop and the Secop logotype are trademarks of Secop GmbH. All rights reserved. www.secop.com