# HVY57AT High Energy-optimized Compressor R600a 220-240V 50Hz

## Approvals 102A4904 EN 60335-2-34 with Annex AA CCC Compressors on pallet 125

#### Application

General

Code number

Approvals

_ • •					
Application	LBP				
Frequency	Hz	50	60		
Evaporating temperature	°C	-35 to -10	-		
Voltage range	V	198 - 254	-		
Max. condensing temperature continuous (short)	°C	60 (70)	-		
Max. winding temperature continuous (short)	°C	125 (135)	—		

### **Cooling requirements**

ecomigroquionente								1 (
Frequency	Hz	50			60			
Application		LBP	MBP	HBP	LBP	MBP	HBP	
32°C		S	-	-	-	-	_	
38°C		S	-	-	-	-	_	F
43°C		S	-	-	-	-	_	-
Remarks on application:								

#### HVY57AT SECOP Application R600a Red stripe SUCTION 102A Barcode on white background 4904 ्ट Yellow background Country of origin or manufacturer



- = Oil cooling 0
- F<sub>1</sub> = Fan cooling 1.5 m/s
  - (compressor compartment temperature equal to ambient temperature)
- F<sub>2</sub> = Fan cooling 3.0 m/s necessary
- SG = Suction gas cooling normally sufficent
- = not applicable in this area \_

#### Motor

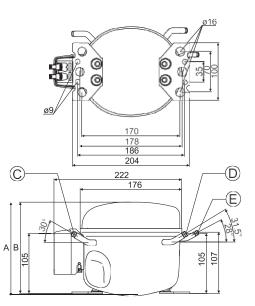
Motor type		RSIR/RSCR			
LRA (rated after 4 sec. UL984), HST   LST	А	-	2.3		
Cut in Current, HST   LST	А	-	6.3		
Resistance, main   start winding (25°C)	Ω	35.0	21.0		

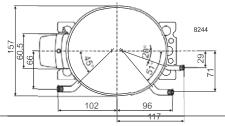
#### Design

cm <sup>3</sup>	5.70
cm <sup>3</sup>	180 (mineral)
g	150
cm <sup>3</sup>	1690
kg	6.8
	cm <sup>3</sup> g cm <sup>3</sup>

#### Dimensions

Height	mm	A 163
		B 159
		B1 –
		B2 –
Suction connector	location/I.D. mm   angle	C 6.2   30°
	material   comment	Copper   Rubber plug
Process connector	location/I.D. mm   angle	D 6.2   31.5°
	material   comment	Copper   Rubber plug
Discharge connector	location/I.D. mm   angle	E 5.0   28°
	material   comment	Copper   Rubber plug
Oil cooler connector	location/I.D. mm   angle	F –
	material   comment	_
Connector tolerance	I.D. mm	±0.09, on 5.0 +0.12/+0.20
Remarks:		

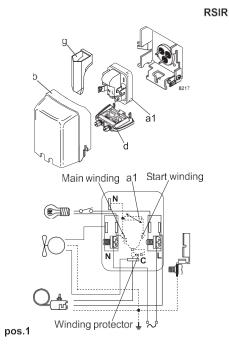


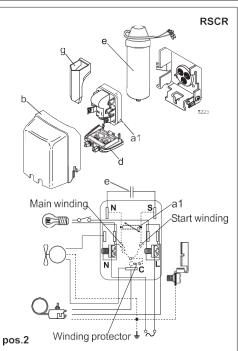


S = Static cooling normally sufficient

# customer specific

EN 12900 Househo	ld (CEC	OMAF	)	220V, 5	50Hz, 2	W PTC	consur	nption i	ncl., sta	atic coo	ling						
Evap. temp in °C	-45	-40	-35	-30	-25	-23.3	-20	-15	-10	-6.7	-5	0	5	7.2	10	15	20
Capacity in W			36.4	50.7	68.0	74.7	89.0	114	144								
Power cons. in W			49.7	57.9	66.0	68.8	74.3	83.1	92.8								
Current cons. in A			0.41	0.43	0.46	0.47	0.49	0.52	0.55								
COP in W/W			0.73	0.87	1.03	1.09	1.20	1.37	1.55								
EN 12900 Household (CECOMAF) 220V, 50Hz, RC 4μF, 2 W PTC consumption incl., static cooling																	
Evap. temp in °C	-45	-40	-35	-30	-25	-23.3	-20	-15	-10	-6.7	-5	0	5	7.2	10	15	20
Capacity in W			36.4	50.7	68.0	74.7	89.0	114	144								
Power cons. in W			48.5	56.3	64.0	66.7	71.9	80.3	89.5								
Current cons. in A			0.26	0.27	0.28	0.29	0.30	0.31	0.33								
COP in W/W			0.75	0.90	1.06	1.12	1.24	1.42	1.61								
ASHRAE LBP				220V, 5	60Hz, 2	W PTC	consur	nption i	ncl., sta	atic coo	ling						
Evap. temp in °C	-45	-40	-35	-30	-25	-23.3	-20	-15	-10	-6.7	-5	0	5	7.2	10	15	20
Capacity in W			44.6	62.0	83.2	91.3	109	139	175								
Power cons. in W			49.9	57.9	65.9	68.6	74.0	82.7	92.3								
Current cons. in A			0.41	0.43	0.46	0.47	0.49	0.52	0.55								
COP in W/W			0.89	1.07	1.26	1.33	1.47	1.68	1.90								
ASHRAE LBP				220V, 5	50Hz, R	C 4µF,	2 W PT	C cons	umptior	n incl., s	tatic co	oling					
Evap. temp in °C	-45	-40	-35	-30	-25	-23.3	-20	-15	-10	-6.7	-5	0	5	7.2	10	15	20
Capacity in W			44.6	62.0	83.2	91.3	109	139	175								
Power cons. in W			48.6	56.3	63.9	66.5	71.7	79.9	89.1								
Current cons. in A			0.26	0.27	0.28	0.29	0.30	0.31	0.33								
COP in W/W			0.92	1.10	1.30	1.37	1.52	1.74	1.97								





Accessories for	HVY57AT	Figure	Code number	Test conditions	EN 12900/ CECOMAF	ASHRAE
PTC starting device	6.3 mm spade connectors	a1	103N0011	Condensing temperature	55°C	54.4°C
	4.8 mm spade connectors	(pos.1)	103N0018	Ambient temperature	32°C	32°C
PTC starting device	6.3 mm spade connectors		103N0016	Suction gas temperature	32°C	32°C
	4.8 mm spade connectors	a1 (pos.2)	103N0021	Liquid temperature	no subcooling	32°C
ePTC starting device	4.8 mm spade connectors	(000.2)	103N0050			
Cover		b	103N2010	Mounting accessories	Code number	
Cord relief		d	103N1010	Bolt joint for one comp.	Ø: 16 mm	118-1917
Run capacitor 4 µF	6.3 mm spade connectors		117-7117	Bolt joint in quantities Ø: 16 mm		118-1918
(optional)	4.8 mm spade connectors	е	117-7119	Snap-on in quantities	Ø: 16 mm	118-1919
Protection screen for P	тс	g	103N0476			

Secop can accept no responsibility for possible errors in catalogues, brochures and other printed material. Secop reserves the right to alter its products without notice. This also applies to products already on order provided that such alterations can be made without subsequential changes being necessary in specifications already agreed. All trademarks in this material are property of the respective companies. Secop and the Secop logotype are trademarks of Secop GmbH. All rights reserved. www.secop.com