

NLX15KK.2 High Energy-optimized Compressor R600a 220-240V 50Hz

105H6977 EN 60335-2-34 with Annex AA

80

LBP

60

_

_

_

_

50

-35 to -10

198 - 254

60 (70)

95 (110)

Red stripe	
Barcode on white background	control number of the
	serial number 105 697 Made by Secop
	Made by Secop
Country of origin or manufacturer	



SEC

Yellow warning label

Cooling requirements

Compressors on pallet

Evaporating temperature

Max. condensing temperature continuous (short)

Max. winding temperature continuous (short)

General Code number

Approvals

Application Application

Frequency

Voltage range

Hz		50		60			S
	LBP	MBP	HBP	LBP	MBP	HBP	F
	S	-	-	-	-	-	
	S	-	-	-	-	-	
	S	-	-	-	-	-	F
							-
	Hz	LBP S S	LBP MBP S – S –	LBP MBP HBP S - - S - -	LBP MBP HBP LBP S - - - S - - -	LBP MBP HBP LBP MBP S - - - - S - - - -	LBP MBP HBP LBP MBP HBP S - - - - - - S - - - - - - -

Hz

°C

V

°C

°C

- = Static cooling normally sufficient
- O = Oil cooling
- $F_1 = Fan \text{ cooling } 1.5 \text{ m/s}$
 - (compressor compartment temperature equal to ambient temperature)
- F_2 = Fan cooling 3.0 m/s necessary
- SG = Suction gas cooling normally sufficent
- = not applicable in this area

Motor

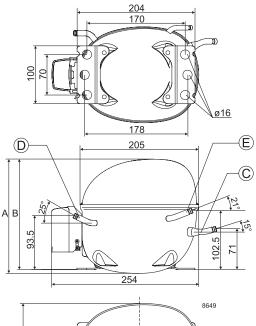
Motor type		RS	CR
LRA (rated after 4 sec. UL984), HST LST	А	-	5.6
Cut in Current, HST LST	A	-	9.3
Resistance, main start winding (25°C)	Ω	11.3	21.3

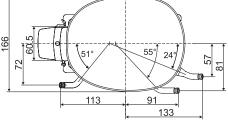
Design

Displacement	cm ³	14.65
Oil quantity (type)	cm ³	270 (polyolester)
Maximum refrigerant charge	g	150
Free gas volume in compressor	cm ³	2360
Weight without electrical equipment	kg	10.7

Dimensions

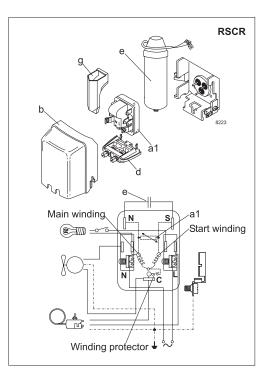
Height	mm	A 203
		B 197
		B1 –
		B2 –
Suction connector	location/I.D. mm angle	C 8.2 15°
	material comment	Cu-plated steel Al cap
Process connector	location/I.D. mm angle	D 6.2 25°
	material comment	Cu-plated steel Al cap
Discharge connector	location/I.D. mm angle	E 6.2 21°
	material comment	Cu-plated steel Al cap
Oil cooler connector	location/I.D. mm angle	F –
	material comment	_
Connector tolerance	I.D. mm	±0.09
Remarks:		





EN 12900 Household (CECOMAF) 220V, 50Hz, RC 4µF, ePTC consumption incl., static cooling																	
Evap. temp in °C	-45	-40	-35	-30	-25	-23.3	-20	-15	-10	-6.7	-5	0	5	7.2	10	15	20
Capacity in W			110	147	192	209	245	309	384								
Power cons. in W			94.7	112	130	136	149	170	192								
Current cons. in A			0.45	0.53	0.61	0.64	0.70	0.80	0.90								
COP in W/W			1.17	1.32	1.48	1.53	1.64	1.82	1.99								
	ASHDAELDD 2201/ 50Hz DC (UE opportunition inclustering cooling																

ASHRAE LBP				220V, 5	OHZ, R	C 4µ⊦,	epic c	onsum	otion ind	ci., stati	c coolin	ig					
Evap. temp in °C	-45	-40	-35	-30	-25	-23.3	-20	-15	-10	-6.7	-5	0	5	7.2	10	15	20
Capacity in W			135	180	234	255	300	377	468								
Power cons. in W			94.7	112	130	136	149	169	191								
Current cons. in A			0.45	0.53	0.61	0.64	0.70	0.79	0.89								
COP in W/W			1.43	1.61	1.81	1.88	2.01	2.23	2.45								



Accessories for	NLX15KK.2	Figure	Code number	Test conditions	EN 12900/ CECOMAF	ASHRAE
PTC starting device	6.3 mm spade connectors		103N0016	Condensing temperature	55°C	54.4°C
	4.8 mm spade connectors	a1	103N0021 Ambient temperature		32°C	32°C
ePTC starting device	4.8 mm spade connectors		103N0050	Suction gas temperature	32°C	32°C
Cover		b	103N2010	Liquid temperature	no subcooling	32°C
Cord relief		d	103N1010			
Run capacitor 4 µF	6.3 mm spade connectors		117-7117	Mounting accessories		Code number
(compulsory)	4.8 mm spade connectors	е	117-7119	Bolt joint for one comp.	Ø: 16 mm	118-1917
Protection screen for P	тс	g	103N0476	Bolt joint in quantities	Ø: 16 mm	118-1918
				Snap-on in quantities	Ø: 16 mm	118-1919

Nidec GA Compressors accepts no responsibility for possible errors in catalogs, brochures, and other printed material. Nidec GA Compressors reserves the right to alter its products without notice. This also applies to products already on order provided that such alterations can be made without subsequential changes being necessary to specifications already agreed. All trademarks in this material are the property of the respective companies. Secop and the Secop logotype are trademarks of Nidec Global Appliance Germany GmbH. All rights reserved. www.secop.com